

End Stage Renal Disease (ESRD) Network Learning and Action Network (LAN) Series: Transplant Quality Improvement Activity

August 21, 2018

Note: <u>Computer speakers or headphones are necessary to listen to streaming audio or get</u> <u>dial-in information from registration confirmation email.</u>

Streaming Audio



- Audio for this event is available via INTERNET STREAMING
 No telephone line is required.
- Computer speakers or headphones are necessary to listen to streaming audio.
- NOTE: A limited number of phone lines are available if you are experiencing poor audio quality – send us a chat message!

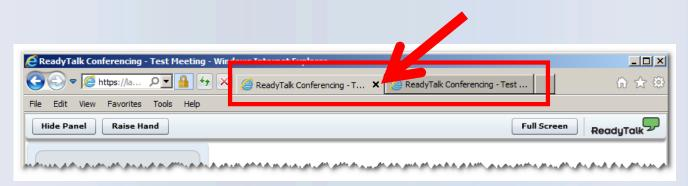


Note: Computer speakers or headphones are necessary to listen to streaming audio.

Troubleshooting Echo



- Hear a bad echo on the call?
- Echo is usually caused by multiple connections to a single event.
- Close all but one browser/tab and the echo will clear up.




Example of Two Connections to Same Event

Note: Computer speakers or headphones are necessary to listen to streaming audio.

Submitting Questions



Type questions in the "Chat with Presenter" section, located in the bottom-left corner of your screen.



Note: Computer speakers or headphones are necessary to listen to streaming audio.

Welcome



Learning and Action Networks (LANs) bring people together around a shared idea, opportunity, or challenge to offer and request information and experiences to improve the identified topic of discussion.

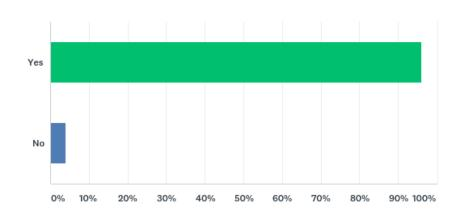
As a participant in today's LAN activity we encourage you to:

- Engage in the chat box. Share your approaches and experiences related to the information being shared and ask questions.
- Apply the information and knowledge being shared to your own facilities and practices to assist patients to be on the transplant waitlist.

Pre-Work Feedback – Question 1



Q1 Does your facility have a working relationship with the transplant center?

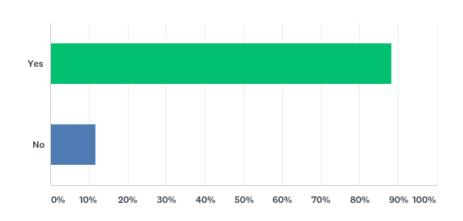


ANSWER CHOICES	RESPONSES
YES	515
NO	21
TOTAL	536

Pre-Work Feedback – Question 2



Q2 Does your facility have a list of transplant eligibility requirements for the transplant centers in your area?



ANSWER CHOICES	RESPONSES
YES	474
NO	63
TOTAL	537

Questions to run on...



- What one idea to assist patients to be on the transplant waitlist are you excited to try at your facility?
- What steps will you take to implement a new idea to assist patients to be on the transplant waitlist in your patient population?
- What actions have you and your facility taken to assist patients to be on the transplant waitlist and how can you share that to help other patients?

CE Credit Process: Certificate





Transplant Quality Improvement Activity (QIA) Learning and Action Network (LAN) Call - August 21, 2018

Thank you for completing our evaluation!

Please click on one of the links below to obtain your certificate for your state licensure.

After you complete the evaluation and click "Done," a screen appears for you to enroll as a new user or existing user in our Learning Management Center. This is our website, not the website of ReadyTalk and is a completely new registration.

If you do not receive an email after you register, please have your IT staff allow automatic emails from the following domain: hsag.com. Most healthcare facilities block automatic replies. You will need to be able to receive these automatic responses for future events too.

Another way to get around the automatic response issues with healthcare facilities is to register under your personal email account.

New User Link:

https://lmc.hshapps.com/register/default.aspx?ID=c29d13f3-8251-4d9a-833d-d44e1a4b2b9f

Existing User Link:

https://lmc.hshapps.com/test/adduser.aspx?ID=c29d13f3-8251-4d9a-833d-d44e1a4b2b9f

Submit Feedback

Kidney Transplant Workup

Amy Schurke, RN, BSN, CCTC



Objectives

- Explain how patient is referred
- Define first initial phone contact with the patient
- Define transplant work up and all which is involved
- Discuss importance of care partner support
- Discuss expectations of the recipient throughout the workup and once listed
- Discuss barriers/hurdles patients may have prior to starting the transplant process



Referral

- Self referral
- Dialysis units
- Nephrologist
- Insurance companies
- Online
- Primary care physicians
- Endocrinologists



First Contact with the Patient





- Nurse coordinator will call each patient to discuss process
 - Will try to contact patient at least 3 times and leave a message if able
- Explain to the patient
 - Pre-transplant packet will be mailed
 - Patient must fill out paperwork on their own or with help from support person
 - Once paperwork filled out send back in envelope provided
 - Care partner must come for evaluation (entire evaluation)
 - Encourage living donors to go online to fill out online referral form



Paperwork Return



- Gather patient's records through eHealth
 - Last year's worth of records from PCP, nephrologist, cards, etc.
 - Last 6 months of labs
 - Last 3-6 months of dialysis monthly report sheets
 - Year of radiology testing or Op notes
 - Biopsy path
- Present patient chart with Transplant Nephrology
 - Determine testing for evaluation if patient candidate
 - If not a candidate, determine reason



Patient Notification

- Once paperwork reviewed with the team, the patient will be notified of outcome
 - Come for evaluation: takes about 2 months to be scheduled from return of paperwork
 - Evaluation takes 2-3 days worth of testing with multidisciplinary team
 - Must bring adult care partner for all testing
 - Not a candidate for transplant
 - Patient notified via phone call and letter with reason as to why they are not a candidate



Eligibility

- No fixed age restrictions
 - Risk vs benefit
 - Functional status
- Nonadherent/noncompliant patients
 - May need to complete contract prior to evaluation
- BMI 35 or above, cut off BMI
 40
 - Bariatrics as part of evaluation

- Exclusion criteria
 - Psychosocial instability
 - Compliance, care partner support, etc.
 - Severe, uncorrectable Cardiovascular or Pulmonary disease
 - Active malignancy
 - Severe psychiatric impairment
 - Active alcohol, narcotic, or illicit drug use
 - Active systemic infection



Purpose of Evaluation

- Patient perspective:
 - Become an informed consumer
- Transplant team perspective:
 - Assess anticipated risk/benefit
- Allocation of scarce resource





Evaluation



- Letter with date and times of evaluation is sent to patient in the mail
 - They are required to bring this evaluation schedule with them when they come
 - Must follow schedule exactly
- First day is the longest
 - We tell patients they can be in our clinic until 5 pm
 - Care partner to remain present during all appointments
 - If patient comfortable with this





Evaluation

Day 1

- Lab work with HLA typing
- CXR
- EKG
- Education via PowerPoint presentation
- Review consents with nurse coordinator
- Pharmacy financial counselor
- Financial counselor
- H&P by APP
- Transplant surgeon
- Transplant Nephrology
- Social Work
- Dietician

Day 2

- Other radiology testing: CT, US, PFTs, etc.
- Psychology
- 2nd day labs for HLA testing
- Heart testing
- Echocardiogram
- Stress test
- Cardiology consult
- As needed testing
- Psychiatry
- Urology consult
- Vascular studies
- Bariatrics consult
- Endocrine consult
- Transplant Infectious Disease



Care Partner Role

- Education on role of care partner
 - Unbinding contract signed
- Present during all appointments
 - Hearing all information
 - Asking questions
 - Be support/advocate for patient
- Some patients may need more than one care partner identified
 - Social Work and team to decide this





Patient Responsibility



- Things patients and work on while waiting for evaluation
 - Colonoscopy
 - All age 50 and above or if recommended by local physicians
 - Pap smear/pelvic exam
 - Must be within year
 - Mammogram
 - Must be within year
 - Dental clearance
 - Compliance/adherence to medical regimen
 - Call dialysis units to check compliance



Patient Responsibility

- Patient needs to fill out paperwork
 - Dialysis staff can assist
 - Really should be patient or their care partner filling out paperwork
- Be an active role in their care as well as evaluation
- Shows engagement in the transplant process



Barriers/Hurdles



- Packet of information can be overwhelming
 - Not sure how to fill out included paperwork
 - May not know all their medical history
 - Not ready for transplant
- Scared they are not a candidate
- No reliable care partner
- No reliable transportation





Communication

- Two-way street between the dialysis unit and transplant team
 - Safety for the patient
 - Honest about their compliance
- Keep us in the loop of changes either medical/health status or insurance
 - Remind patient to call the transplant center with these patients
- Interpreters
 - Available for most languages
- Honesty
 - Sometimes the patient may tell conflicting stories between our team members



Listing

- All testing must be completed
- Team accepts patient as candidate:
 - Team decision is made in Patient Selection Conference (PSC)
 - Team consists of: Transplant Nephrologist, Transplant Surgeon, Transplant Coordinators, Psychologist, Social Work, Nutritionist, Financial Coordinators, and Pharmacy Financial Coordinators
- Listed on the National Transplant Waiting list
 - Managed by United Network of Organ Sharing (UNOS)
 - List is driven by dialysis time, blood type, and time on the list
 - Letter sent in the mail once the patient is officially listed



Barriers to Listing

- Evaluation testing not completed
 - Some patients hold off on getting colonoscopy and dental clearance completed until last
 - Patient may not know what testing they need to complete



Multiple Listing

- Evaluations at multiple centers
 - Testing from other centers may be used
- One center may say they are not a candidate but another may accept them as a candidate
- Can be listed at multiple centers



Living Donors

- How you can help:
 - Encourage patients to explore the option of living donors
 - Remind them of the benefits of having a living donor
 - Shorter wait
 - Better quality kidney
 - Living donor kidneys last longer



Thank You

Questions?







Join Us in October!



Register for the October 16, 2018 Transplant QIA LAN!

Speaker:

David Klassen, MD
The United Network for Organ Sharing (UNOS)



Presentation Objectives:

- Provide overview of the Organ Procurement and Transplantation Network (OPTN) and allocation of deceased donor kidneys.
- Outline living donor kidney transplantation options.
- Identify general criteria for kidney candidate evaluation and acceptance.
- Share informational resources available from UNOS.

Registration Link:

https://cc.readytalk.com/r/yn0x8crp4uiw&eom

CE Credit Process: Certificate





Transplant Quality Improvement Activity (QIA) Learning and Action Network (LAN) Call - August 21, 2018

Thank you for completing our evaluation!

Please click on one of the links below to obtain your certificate for your state licensure.

After you complete the evaluation and click "Done," a screen appears for you to enroll as a new user or existing user in our Learning Management Center. This is our website, not the website of ReadyTalk and is a completely new registration.

If you do not receive an email after you register, please have your IT staff allow automatic emails from the following domain: hsag.com. Most healthcare facilities block automatic replies. You will need to be able to receive these automatic responses for future events too.

Another way to get around the automatic response issues with healthcare facilities is to register under your personal email account.

New User Link:

https://lmc.hshapps.com/register/default.aspx?ID=c29d13f3-8251-4d9a-833d-d44e1a4b2b9f

Existing User Link:

https://lmc.hshapps.com/test/adduser.aspx?ID=c29d13f3-8251-4d9a-833d-d44e1a4b2b9f

Submit Feedback

Follow Us on Social Media for Updates





Like ESRD National Coordinating Center



Follow @ESRDNCC



Search ESRD NCC



Thank you!